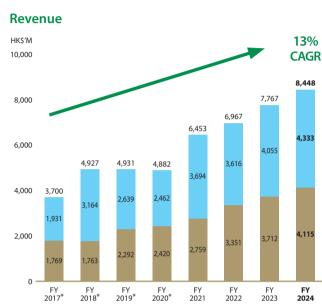
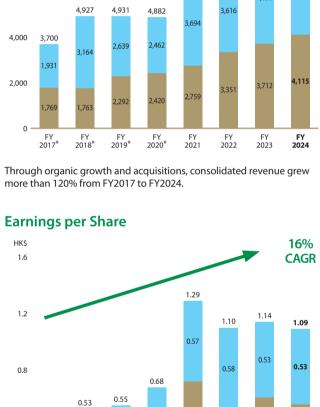
8-Year Achievements Since Listing



Growth Trends



0.36

0.32

FY 2020^{*}

Earnings per share surged more than 170% from FY2017 to FY2024.

0.72

FY 2021 0.61

FY 2023

0.52

FY 2022 0.56

FY 2024

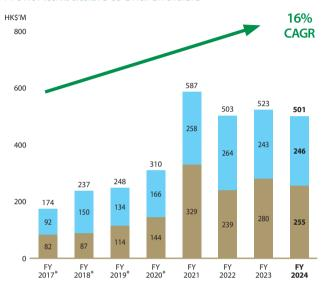
0.30

0.25

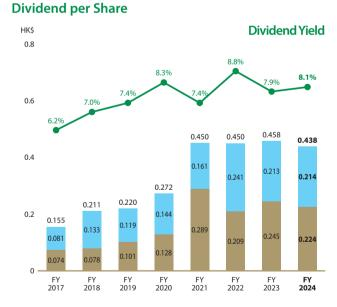
FY 2019*

0.34

FY 2018^{*} **Profit Attributable to Shareholders**



Compared with FY2017, consolidated profit attributable to shareholders for FY2024 increased more than 180%.



Compared with FY2017, dividends per share for FY2024 increased more than 180% and was maintained at a stable dividend payout ratio of about 40%.

First half Second half

* Reported figures per respective year's published annual results excluding subsequent restatements caused by business acquisitions.

0.21 0.18 0.19

FY 2017^{*}

0.39

0.4

0

Operational Performance





New and Renewed Contracts in FY2024*

19 Contracts HK\$149 million

Remaining Works at 30 June 2024 **HK\$885** million City Essential Services



New and Renewed Contracts in FY2024* **328** Contracts

HK\$3,996 million

Remaining Works at 30 June 2024 HK\$6,851 million

E&M Services



New and Renewed Contracts in FY2024* **32** Contracts **HK\$2,720** million

Remaining Works at 30 June 2024 **HK\$5,786** million

* With net contract sum not less than HK\$1 million for each contract.

Environmental, Social and Governance ("ESG")

Loyal and Sizeable Workforce

(As at 30 June 2024)

Number of Staff 25,297 (1,662 as at 30 June 2016)



Environmental Targets (EV2025 vr EV2024)

Fuel Consumption

Electricity Consumption **1.5%**

Paper Procured

People Development and Corporate Social Responsibility (Year ended 30 June 2024)

Total Training Hours Attended by Staff **204,929**

Total Volunteer Service Hours **26,530**

Number of Volunteering Participants 3,658

Market Positioning



2024

IU Concert

in AsiaWorld-Expo

2024 in Happy Valley

KCON Hong Kong 2024

in AsiaWorld-Expo

2024